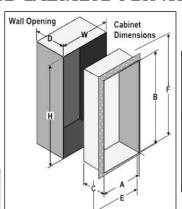
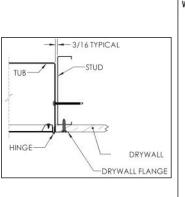
## **Detail of Trimless Fire Extinguisher Cabinets**

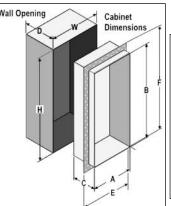
Distributed by www.AmeraProducts.com Phone: (800) 608-6568 Fax: (409) 840-5545 info@ameraproducts.com

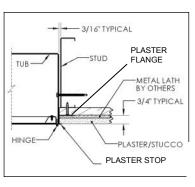
## TRIMLESS CABINETS FOR NON RATED WALLS - INSTALL OVER DRYWALL OR UNDER PLASTER















FLANGE FOR DRYWALL WITH DRYWALL BEAD 1034WBV10

FLANGE FOR 3/4" PLASTER WITH PLASTER STOP 1034PWV10

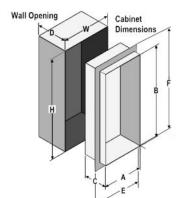
## TRIMLESS CABINETS FOR FIRE-RATED WALLS - INSTALL BETWEEN LAYERS OF DRYWALL OR PLASTER

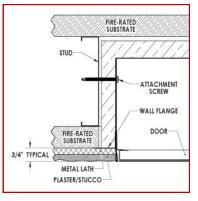
- 1" TYPICAL

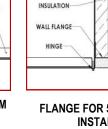
► - 3/16" TYPICAL

DOUBLE


5/8" TYPICAL







TUB-







FLANGE FOR PLASTER RECESSED 3/4" FROM CABINET FACE - INSTALL 1ST LAYER OF SUBSTRATE, THEN CABINET, THEN APPLY METAL LATH AND PLASTER 1034HV10

