FLOOR DOOR - ANGLED FLOOR DOOR - FLDA A flush floor door that is designed to remain corrosion-free with non-slip diamond plate surface. Length + 6" Length Length + 2" Width + 6" Width + 2' Width

SPECIFICATIONS:

Frame Material: 1/4" extruded aluminum

Door Material: Reinforced 1/4" diamond aluminum plate. **Standard Finish:** Mill with bituminous coating on outer frame

Latch: 304 Stainless steel slam latch with flush key operator on exterior and handle opener on inside. Removable stainless 18-8 threaded plug and 5/16" steel square key included.

Hinge: 304 Stainless steel

Spring: 304 Stainless steel gas assist opener

Hold Open Arm: Stainless steel automatically locks door open

Hardware: 18-8 Stainless steel bolts, nuts and washers

Load: 300 psf

Sizes: Minimum 24" x 24", Maximum 60" x 60"

ORDER SIZE = FRAME INSIDE DIMENSION

QTY	MODEL	ORDE WIDTH	R SIZE LENGTH	DOORS	APPROX. WEIGHT
	FLDA-2424S	24"	24"	Single	60
	FLDA-2436S	24"	36"	Single	76
	FLDA-3030S	30"	30"	Single	81
	FLDA-3048S	30"	48"	Single	115
	FLDA-3636S	36"	36"	Single	100
	FLDA-3648S	36"	48"	Single	118
	FLDA-3730S	37"	30"	Single	92
	FLDA-4242S	42"	42"	Single	120
	FLDA-4848S	48"	48"	Single	145
	FLDA-4848D	48"	48"	Double	154
	FLDA-6060D	60"	60"	Double	215
	Custom Size				

ADDITIONAL OPTIONS

Padlock Tab - **PT**



Distributed by www.AmeraProducts.com Phone: (800) 608-6568 Fax: (409) 840-5543 info@ameraproducts.com Distributor:

Contractor:

Approved By:

Date:

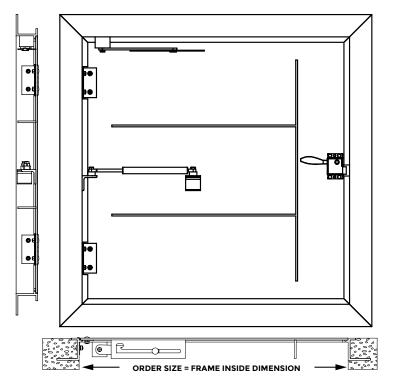
Architect:

Scale: N/A

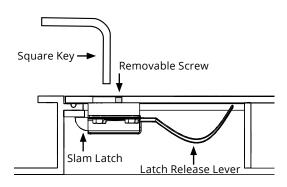
Pages: 1 of 2

Item #:

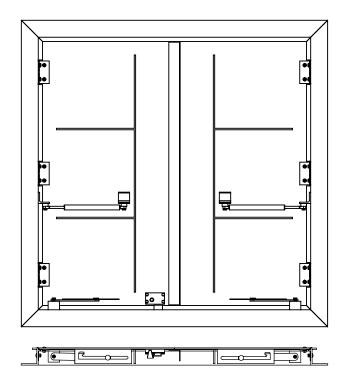
FLOOR DOOR - ANGLED FLOOR DOOR - FLDA

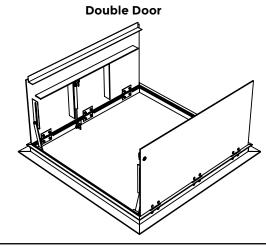


Single Door



Latch Detail







Distributed by www.AmeraProducts.com Phone: (800) 608-6568 Fax: (409) 840-3542 info@ameraproducts.com Distributor: Project:
Contractor: Approved By:
Date: Architect:
Scale: N/A Pages: 2 of 2 Item #: